Thank you to our 2021 LeadingAge Kansas Partners









UST

KING Value • Care • Trust



CAPITAL :: INVESTMENTS :: ADVICE





















LeadingAge Kansas COVID-19 Weekly Update July 23, 2021





www.leadingagekansas.org/covid19

State Update

- LSC K222 "dumpster fire"
- KDADS to schedule another webinar on visitation and vaccination, early-mid August
- COVID-19 in Kansas at-a-glance:
 - case rate increasing,
 - hospitalizations increasing,
 - deaths decreasing but expected to increase over next few weeks (20 deaths from 7-19 to 7-21),
 - 71 outbreaks 16 in LTC,
 - 74 counties with confirmed variants. Delat predominant







Are you ready?

• Do you have sufficient PPE in the event you have an outbreak?

Please chat in what specific supplies you needing

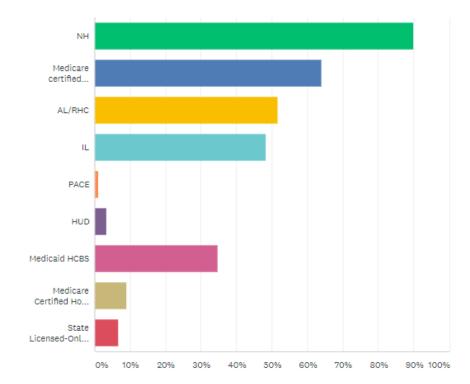




LeadingAge Kansas Membership Survey on Financial, Occupancy and Workforce

Survey closed July 14, 2021 N=92, 64% Which of these services does your organization provides (check all that apply):

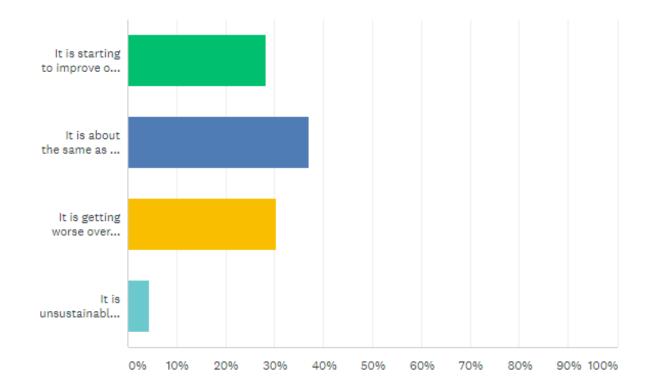
Answered: 89 Skipped: 3



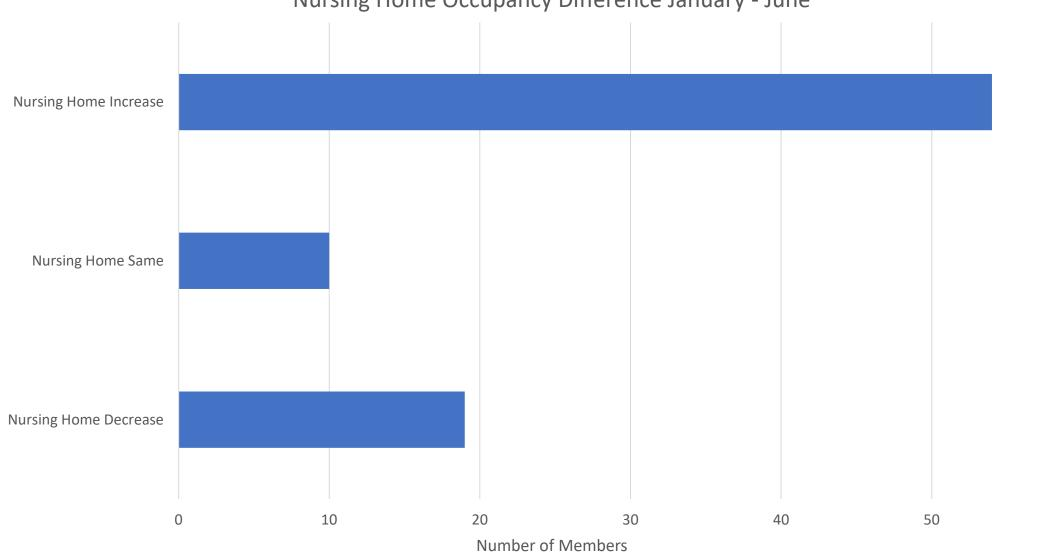
ANSWER CHOICES	•	RESPONSES	•			
▼ NH		89.89%	80			
✓ Medicare certified Post-Acute care		64.04%	57			
▼ AL/RHC		51.69%	46			
▼ IL		48.31%	43			
▼ PACE		1.12%	1			
✓ HUD		3.37%	3			
✓ Medicaid HCBS		34.83%	31			
✓ Medicare Certified Home Health		8.99%	8			
▼ State Licensed-Only Home Health		6.74%	6			
Total Respondents: 89						

How would you characterize your organization's financial health? Choose the answer that fits best:

Answered: 92 Skipped: 0

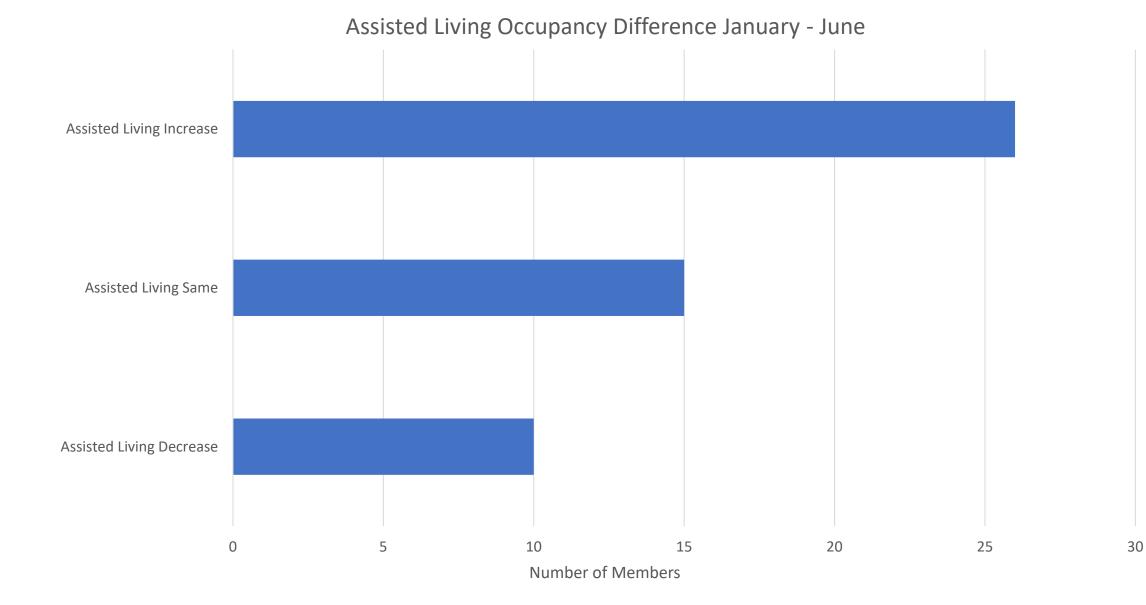


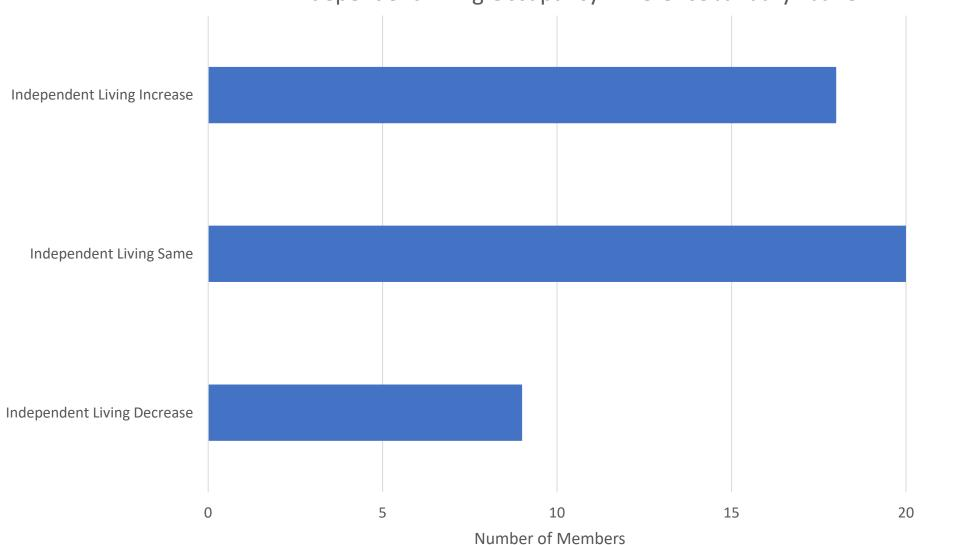
ANSWER CHOICES	•	RESPONSES	•
 It is starting to improve or there is an upward trend since the beginning of the calendar year. 		28.26%	26
 It is about the same as the beginning of the calendar year. 		36.96%	34
 It is getting worse over time. 		30.43%	28
 It is unsustainable. We are seriously contemplating closure or sale within the next 12 months. 		4.35%	4
TOTAL			92



60

Nursing Home Occupancy Difference January - June

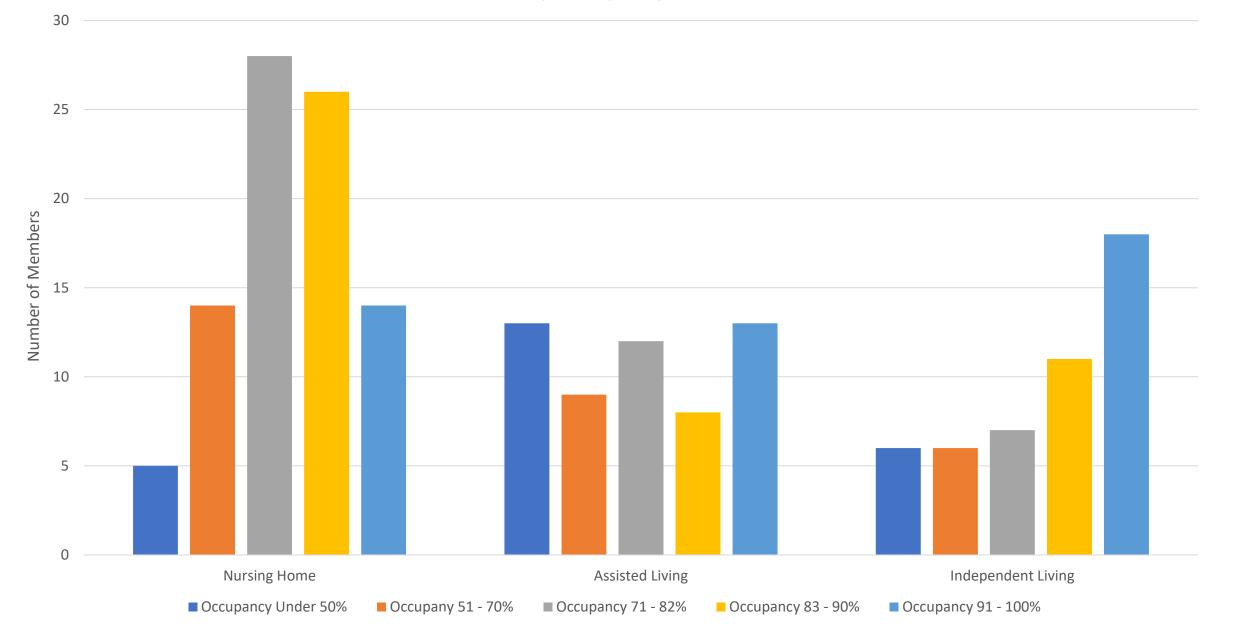




Independent Living Occupancy Difference January - June

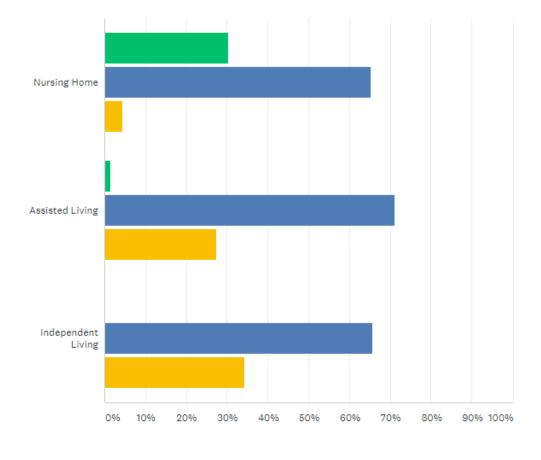
25

Number of Members by Occupancy Amount (June 24, 2021)



Have you denied admissions or move-ins because of workforce shortages?

Answered: 91 Skipped: 1



📕 Yes 📕 No 📒 N/A

•	YES •	NO •	N/A 🔻	TOTAL	WEIGHTED - AVERAGE
 Nursing Home 	30.34% 27	65.17% 58	4.49% 4	89	1.74
 Assisted Living 	1.37% 1	71.23% 52	27.40% 20	73	2.26
 Independent Living 	0.00% 0	65.71% 46	34.29% 24	70	2.34

LeadingAge National Update

- Advocacy to "protect" PRF dollars that have been unspent to use for provider relief and not overall infrastructure efforts.
- Instrumental in K222 conversation with CMS at highest level
- July 27 webinar on reporting PRF use. Will also include how to use for lost revenue. <u>https://learninghub.leadingage.org/courses/complying-with-new-provider-relief-fund-reporting-requirements</u>





Virtual Roundtables

Legislators will be invited to join the roundtables to hear from you and respond about your biggest concerns.

- Tuesday, August 3rd; 1:00 2:30 PM South Central Kansas
- Wednesday, August 4th; 1:00 2:30 PM Southwest Kansas
- Thursday, August 5th; 1:00 2:30 PM Northwest Kansas
- Friday, August 6th; 1:00 2:30 PM North Central & Northeast Kansas
- Monday, August 9th; 1:00 2:00 PM Everyone is invited for a wrap-up and final thoughts regarding the legislative discussions







Upcoming Webinar

HCBS Final Setting Rules – Presentation with Q&A

Thursday, August 12 | 1:00 – 2:30 PM

Russell Bowles, BSOE – ICF-IID Program Manager, KDADS Colin Rork – HCBS Program Integrity Manager LaTonia Wright, HCBS Project Manager, KDADS


Have specific questions you would like them to answers – Let us know – send to Nicole@leadingagekansas.org

Register Here

www.leadingagekansas.org/covid19









LeadingAge^{**} Kansas

www.leadingagekansas.org/covid19

Apply today!



Applications Due August 1st

leadingagekansas.org/scholarship